

GOVERNMENT OF KARNATAKA

DEPARTMENT OF HEALTH & FAMILY WELFARE

COVID-19

MEDIA BULLETIN

DATE: 18.01.2023

The first case of Corona Virus infection, which has caused a pandemic resulting in catastrophic health implications and human miseries throughout the globe, was detected in state on 08.03.2020. It was a case of international traveler returning to Bengaluru Urban.

A robust surveillance system with elaborate contingency plan is in place for limiting the spread of the disease.

In the fight against COVID-19 pandemic an effective intervention in the form of COVID vaccination has been implemented in Karnataka since January 16th 2021 as per Government of India operational guidelines.

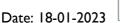
The state is addressing the ongoing challenge of COVID 19 through the 5 pillars of Management i.e., "Test- Track- Treat- Vaccinate and Adherence to COVID Appropriate Behaviour".

1	Today's Discharges	23
2	Total Discharges	4032164
3	Today's Tests Conducted	12196
4	Total Tests Conducted	69902851
5	New Cases Reported Today (17.01.2023, 00:00 to 23:59)	24
6	Total Active Cases	104
7	Today's Deaths Reported	0
8	Total Covid Deaths	40267
9	Total Positive Cases	4072577
10	Positivity Rate for the day (17.01.2023, 00:00 to 23:59)	0.19%
11	Weekly Total Positivity Rate [#]	0.33%
12	Case Fatality Rate (CFR) for the day (17.01.2023, 00:00 to 23:59)	0.00
13	Weekly Case Fatality Rate [#]	0.84%

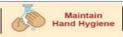
From 12-01-2023 to 18-01-2023

		CUMULATIVE						
SI. No	Intl Airport	No of Intl flights	No of passengers	Passenger tested	Result Recived	Positive Reports	Positive (Jan - 2023)	Positive since 2020
1	Bengaluru	29	5233	124	124	0	11	3609
2	Managaluru	4	489	12	0	0	0	678

	Particulars	Cumulative
Α	Total Passengers screened at Air ports	2228802
В	Total Passengers tested at Airports	69825









Source: CoWIN Portal district wise report										
	Day 732 (till 3:30 PM)	Cumulative (16.01.2021 to 18.01.2023)								
Achievement of HCW 1st dose	3	766610								
Achievement of HCW 2nd dose	12	766932								
Achievement of HCW Precaution Dose	695	535491								
Achievement of FLW 1st dose	6	946353								
Achievement of FLW 2nd dose	34	949353								
Achievement of FLW Precaution Dose	669	600673								
Achievement of 12-14 years 1st dose	2	2324957								
Achievement of 12-14 years 2nd dose	1	2150230								
Achievement of 15-17 years 1st dose	51	2815739								
Achievement of 15-17 years 2nd dose	470	2716431								
Achievement of 18-44 years 1st dose	554	29389347								
Achievement of 18-44 years 2nd dose	2999	29542438								
Achievement of 44-59yrs 1st dose	111	11599859								
Achievement of 44-59yrs 2nd dose	549	11770153								
Achievement of above 60 years 1st dose	82	7320826								
Achievement of above 60 years 2nd dose	299	7447564								
Achievement of 18+ years Precaution Dose	68064	6026841								
Achievement of 60+ years Precaution Dose	9215	3627717								
Achievement of > 45 years 1st dose	193	18920685								
Achievement of > 45 years 2nd dose	848	19217717								
Total 1st dose administered	809	55163691								
Total 2nd dose administered	4364	55343101								
Total Precaution Doses administered	78643	10790722								
Total Achievement	83816	121297514								
Severe AEFIs	0	2								
Serious AEFIs	0	23								

LABORATORY DATA

Test done details -17-01-2023

Date	Rapid Antigen Detection Test	RT PCR & Other methods	Total Test
Today	3745	8451	12196
Cumulative Total (For 2023 till today)	58974	113329	172303
Cumulative Total (For 2022)	3165442	9977684	13143126
Cumulative Total (For year 2021)	6954678	35436679	42391357
Cumulative Total (for year 2020)	3726803	10469262	14196065
Cumulative Total (Tilldate)	13905897	55996954	69902851

	Genome Sequencing COVID -19 Variants identified till date.										
SI.		March 20	21- Dec-2021	Jan-2022	2- Oct-2022	Nove & D	December -2022	Grand Total			
No.	VoC/VoI	VOC reported	% contribution	VOC reported	% contributio n	VOC reported	% contribution	VOC reported	% contribution		
1	Alpha	156	3.50%	-	-	ı		156	0.80%		
2	Beta	8	0.20%	-	-	-		8	0.04%		
3	Delta & its Sublineages	4027	90.70%	599	4.20%	0	0.00%	4626	23.94%		
4	Others (ETA/kappa/ pango)	184	4.10%	683	4.80%	278	37.30%	1145	5.92%		
5	Omicron of Which	66	1.50%	12852	90.90%	467	62.60%	13385	69.28%		
5a	BA 1.1.529	62	93.90.%	1808	14.00%	1	0.21%	1871	13.97%		
5b	BA1	4	6.10%	132	1.00%	0	0.00%	136	1.00%		
5c	BA2	-		9681	75.30%	223	47.70%	9904	73.90%		
5d	BA3	-	-	19	0.14%	0	0.00%	19	0.14%		
5e	BA4	•	-	102	0.79%	0	0.00%	102	0.76%		
5F	BA5	•	-	1110	8.60%	22	4.71%	1132	8.45%		
	(i) XBB					221	47.30%	221	1.65%		
	Total	4441		14134		745		19320			

^{*}Data received from SSU.









Programmatic Updates

Mental Health Counselling Data (held on 17.01.2023)

No of patients counselled	Cumulative No of patients counselled
13	2807476

1	Karnataka has operationalised State Control Room & District Control Room for real time monitoring, address COWIN portal issues, AEFI queries and media scanning.
02	"Corona Watch" Mobile AP-P- can be downloaded from https://covid19.karnataka.gov.inln this app you can see
	the spots visited by Positive Patients up to 14 days Prior to testing Positive. Also, it shows the nearest First
	Respondent Hospitals and Helpline numbers.
03	During the COVID-19 lockdown period, for assisting public on fever, cold, cough & respiratory Problems
	a unique helpline Number 14410 called "Apthamitra" has been started by Government of Karnataka. 210 lines
	have been reserved for receiving calls of COVID-19.
04	To know the Result of the Covid test using SRF ID, please followthe link-
	https://www.covidwar.karnataka.gov.in/service1

Appeal to Public: Any individual who has been in personal contact with COVID-19 infected person must remain in Home Isolation irrespective of having any symptoms or not. Also, should self-notify if symptomatic to nearest Government Hospital or free call "Aptamitra" Helpline 14410. Follow COVID appropriate behavior such as maintain personal hygiene, wear mask covering both nose and mouth, use tissue paper/handkerchief while coughing or sneezing, frequently wash hands with soap and water or use hand sanitizer, maintain social distance and avoid attending mass social gatherings etc.,

Help us to Help you ←------Stay Home, Be Safe
Let us fight COVID-19 together

All the Guidelines and Advisories are available at State Health and Family Welfare Department Website:

https://karunadu.karnataka.gov.in/hfw/kannada/Pages/covid-19.aspx

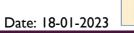
Govt. of Karnataka Official COVID-19 Information Website:

http://covid19.karnataka.gov.in

Date: 18-01-2023

COVID-19 Vaccination Program Information:

	District wise COVID-19 vaccination coverage																				
	20.0	9 1	(A A		L8.01.2023, 3:30 PM (Source: District wise coverage in CoWIN Po								Achievament Achievament								
	District	Achievem	ent Health C	are Worker	Achieven	ent Front Li	ine Worker		ears		ars		ars	Achievement	of 45+ years	of 18+ years	of 60+ years		Total Ad	hievement	
l.No.		1st Dose	2nd Dose	Precaution Dose	1st Dose	2nd Dose	Precaution Dose	1st Dose	2nd Dose	1st Dose	2nd Dose	1st Dose	2nd Dose	1st Dose	2nd Dose	Precaution Dose	Precaution Dose	1st Dose	2nd Dose	Precaution Dose	Total Doses Administered
1	BBMP	210413	207225	97745	382030	373613	142442	297315	254207	361391	354632	5756029	5663546	2677659	2643360	756638	396394	9684837	9496583	1393219	20574639
2	Belagavi	44526	44844	38074	69152	69207	55809	188091	177662	232782	227563	2092954	2141358	1438594	1477685	358027	287956	4066099	4138319	739866	8944284
3	Mysore	40375	40872	26588	36040	36578	21366	109409	108266	135333	134855	1388866	1407608	1035428	1055299	456269	208685	2745451	2783478	712908	6241837
4	Bellary	22180	22584	19965	21522	21519	14482	126598	119997	157171	151418	1304662	1324437	749126	770200	367654	138622	2381259	2410155	540723	5332137
5	Tumkur	22970	23062	19799	20663	21944	14429	90168	81739	100658	96916	1077322	1077764	914868	927744	169298	111165	2226649	2229169	314691	4770509
6	Kalaburgi	23724	24003	13881	25976	26071	17146	120383	105082	151090	129126	1159335	1183341	658545	685723	118238	73986	2139053	2153346	223251	4515650
7	Vijayapura	16706	16989	12439	27565	27573	23827	100525	98473	118089	106921	1036458	1015596	640327	645018	233203	122473	1939670	1910570	391942	4242182
Ж	Dakshina Kannada	50264	48852	29935	14149	14561	12176	71765	67971	96006	95077	946239	954833	707626	712553	101079	87053	1886049	1893847	230243	4010139
9	Dharwad	22160	22252	19645	18317	18848	19956	74375	64792	84027	79557	902761	907064	567503	582465	174701	92614	1669143	1674978	306916	3651037
10	Hassan	17500	17787	14129	18295	18898	13698	51464	49004	60605	58089	734238	741451	610309	623274	221502	184242	1492411	1508503	433571	3434485
11	Mandya	15343	15590	13991	14442	15037	13561	54427	51484	60344	59909	691547	715208	633282	653035	227474	183576	1469385	1510263	438602	3418250
12	Bagalkot	18111	18316	13459	26215	26178	13607	81910	71988	93031	88526	840986	835812	538093	543644	103190	86961	1598346	1584464	217217	3400027
13	Raichur	14963	15292	13280	11493	11943	12103	86775	82066	82595	81068	873960	881310	465358	475155	185155	75766	1535144	1546834	286304	3368282
14	Bangalore Urban	35048	34241	20759	28904	30705	28858	56462	50752	62320	61385	949830	928356	388584	377316	208261	65030	1521148	1482755	322908	3326811
15	Chitradurga	13632	14281	14854	30003	29675	33177	60740	54835	75406	73272	700918	706742	541193	549404	149790	132418	1421892	1428209	330239	3180340
16	Shimoga	23171	22797	13679	18196	18047	9212	58274	49861	72261	69941	735783	729894	555590	562506	127786	74169	1463275	1453046	224846	3141167
17	Davanagere	15957	15941	11693	15942	16324	8338	54102	53396	79812	79121	697315	705283	519598	532537	192013	102193	1382726	1402602	314237	3099565
18	Bidar	13603	13864	11513	22583	22947	16805	73134	67095	87230	85070	739571	763909	487438	510227	99623	77658	1423559	1463112	205599	3092270
19	Kolar	14830	15155	13697	17451	18121	19170	55059	51969	76041	72651	721570	749775	452165	470854	192368	129220	1337116	1378525	354455	3070096
20	Haveri	9738	9896	8659	9052	9503	8395	59515	59135	76737	73328	727724	729946	460314	471124	113878	75703	1343080	1352932	206635	2902647
21	Koppal	10231	10362	11053	12268	12634	12470	67181	66478	84049	82472	626417	620495	355362	366385	198600	88305	1155508	1158826	310428	2624762
72	Uttar Kannada	15452	15546	13321	11067	11391	9312	44645	44058	57304	56262	575183	578178	472850	482315	127034	95051	1176501	1187750	244718	2608969
23	Udupi	24295	24328	18887	7315	7576	6871	35901	35876	49361	48958	510613	506834	463463	463230	134322	145311	1090948	1086802	305391	2483141
24	Chikkaballapur	9716	9919	8934	10768	11065	8825	44788	43144	59063	58221	546752	546454	417632	425301	183864	93317	1088719	1094104	294940	2477763
25	Yadgir	6254	6430	6409	17768	17807	12717	63198	52338	63322	58141	529600	547733	290150	306056	178622	59248	970292	988505	256996	2215793
26	Ramanagara	9262	9591	9089	12907	13418	13434	34080	31281	40085	38837	450415	462822	357881	365642	132813	119962	904630	921591	275298	2101519
27	Bangalore Rural	11353	11616	9692	17598	18579	15825	39917	37789	41382	40048	512900	552207	297321	297715	138988	50895	920471	957954	215400	2093825
28	Chikamagalur	10132	10313	8329	7874	8245	4875	33889	33572	42414	42182	423041	435056	379071	383940	122414	74741	896421	913308	210359	2020088
29	Gadag	10369	10521	9158	8980	9232	7025	41930	38755	59184	57720	487395	480569	313451	317680	81219	61723	921309	914477	159125	1994911
30	Chamarajanagar	7991	8109	7078	7016	7221	6399	30428	28833	32327	31756	427952	419782	351591	357629	110655	92214	857305	853330	216346	1926981
31	Kodagu	6341	6354	5757	4802	4893	4363	18509	18332	24319	23409	221011	229075	180313	182701	62163	41066	455295	464764	113349	1033408
	Total	766610	766932	535491	946353	949353	600673	2324957	2150230	2815739	2716431	29389347	29542438	18920685	19217717	6026841	3627717	55163691	55343101	10790722	121297514











	Districtwise Abstract of COVID-19										
SI. No	District Name	Today's Positives	Total Positives	Today's Discharges	Total Active Cases		Today's Reported Covid Deaths	Total Covid Deaths	Death due to Non-Covid reasons		
1	Bagalakote	0	41209	0	40840	0	0	369	0		
2	Ballari	0	117394	0	115605	0	0	1787	2		
3	Belagavi	0	101831	0	100820	3	0	1006	2		
4	Bengaluru Rural	0	80377	1	79464	1	0	912	0		
5	Bengaluru urban	19	1877210	15	1860139	80	0	16990	1		
6	Bidar	0	30055	0	29631	0	0	420	4		
7	Chamarajanagara	1	44381	0	43841	1	0	528	11		
8	Chikkaballapura	0	56173	0	55710	0	0	462	1		
9	Chikkamagaluru	0	58083	0	57676	0	0	407	0		
10	Chitradurga	0	46601	0	46359	0	0	242	0		
11	Dakshina Kannada	0 137194 0		0	135332	0	0	1852	10		
12	Davanagere	0 58178 3		3	57550	0	0	628	0		
13	Dharwada	0	86393	1	84977	0	0	1409	7		
14	Gadag	0	30698	0	30357	2	0	339	0		
15	Hassana	0	145828	0	144517	0	0	1309	2		
16	Haveri	0	27228	0	26552	2	0	674	0		
17	Kalaburagi	0	77653	0	76762	0	0	891	0		
18	Kodagu	0	50865	0	50509	1	0	354	1		
19	Kolara	1	64210	1	63541	2	0	667	0		
20	Koppala	0	41589	0	41043	1	0	545	0		
21	Mandya	0	102452	0	101739	1	0	712	0		
22	Mysuru	1	233991	1	231417	1	0	2573	0		
23	Raichuru	1	46325	0	45955	1	0	369	0		
24	Ramanagara	0	31324	0	30975	0	0	349	0		
25	Shivamogga	0	84667	1	83514	7	0	1145	1		
26	Tumakuru	1	160877	0	159653	1	0	1223	0		
27	Udupi	0	96456	0	95906	0	0	550	0		
28	Uttara Kannada	0	72042	0	71223	0	0	819	0		
29	Vijayapura	0	41232	0	40710	0	0	522	0		
30	Yadagiri	0	30025	0	29814	0	0	211	0		
31	Others*	0	36	0	33	0	0	3	0		
	Total	24	4072577	23	4032164	104	0	40267	42		













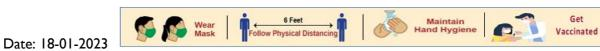
Annexure – I

	Today's Discharges										
Sl.No	District Name	Total	Patient Number*								
1	Bagalakote	0	0								
2	Ballari	0	0								
3	Belagavi	0	0								
4	Bengaluru Rural	1	4128887								
5	Bengaluru Urban	15	4128831 4128836 4128846 4128870 4128871 4128872 4128873 4128849 4128853 4128858 4128862 4128875 4128878 4128879 4128941								
6	Bidar	0	0								
7	Chamarajanagara	0	0								
8	Chikkaballapura	0	0								
9	Chikkamagaluru	0	0								
10	Chitradurga	0	0								
11	DakshinaKannada	0	0								
12	Davanagere	3	4128839 4128840 4128851								
13	Dharwada	1	4128867								
14	Gadag	0	0								
15	Hassana	0	0								
16	Haveri	0	0								
17	Kalaburagi	0	0								
18	Kodagu	0	0								
19	Kolara	1	4128886								
20	Koppala	0	0								
21	Mandya	0	0								
22	Mysuru	1	4128868								
23	Raichuru	0	0								
24	Ramanagara	0	0								
25	Shivamogga	1	4128832								
26	Tumakuru	0	0								
27	Udupi	0	0								
28	Uttara Kannada	0	0								
29	Vijayapura	0	0								
30	Yadagiri	0	0								
	Total	23									

^{*} Patient numbers are State P Code

Annexure – 2

No COVID-19 Death reported today.



Page **6** of **6**